



OLDE UPTOWN
HARRISBURG
be urban

Olde Uptown

Neighborhood Revitalization Project



Olde Uptown Neighborhood Devastated from 1972 Agnes Flood




35 Years Later....



Avg. Property Value Approx. \$30K

- 337 tax parcels;
   80% in need of substantial repair
- vacant, abandoned properties
- absentee landlords
- rampant drug trafficking
- vandalism, graffiti, loitering
- disinvestment in neighborhood

Aerial – "Olde Uptown Neighborhood" Municipal and National Historic District (Old Uptown)



#### **Phase I – New Townhomes**







#### Phase I 2007 Through 2008

**Completed: 16 new townhouses** 



Avg. Sale Price: \$215K

# **Modern Interior Design**









Since 2007, over 130 historic properties renovated

50 sold – Avg. Sale Price \$175K

60 rented – Avg. Rent \$1100/month










Most properties built around 1900

#### Public Infrastructure & Safety Improvements


- Infrastructure & Safety Improvements
  - New Sidewalks
  - Historic Street Lights
  - 60 Trees & Landscaping
  - Banners
  - Sewer/Water Laterals
  - Street Paving
  - SecurityLighting/Cameras
  - Targeted Police Patrols

































#### **Community & Economic Development Benefits**

- Increased property values --\$30M
  - Existing homeowners greatly benefit
- Increased # of residents (200+)
- Significantly lower crime (-80%)
- Decreased trash and blight
- Less demand on public resources
- More income for local businesses
- Increased city revenues
  - Mercantile taxes
  - Earned income tax
  - Property taxes







#### **Project Financials and Lessons to Repeat**

- Total Cost Approximately \$25.5M (\$200K/property all-in)
  - New and Recycled Equity and Debt, Public Subsidy
- Final Total Value: \$18M
- Total Value Deficit: \$7.5M
- Issues:
  - Value Deficit environment
  - Primarily Due to school taxes
  - Free-rider problem/Speculators
  - High acquisition price due to captured market for low rents
  - Blight, perceptions of crime

- \$1.5M PHFA Funds (NRI)
- \$5.5M RACP Funds
- \$250K Elm Street Grant
- \$100K Growing Greener II
- \$7.3M Total Subsidy
- Key Tools to Repeat
  - Grant programs
  - Tax abatement
  - Property Tax Reform
  - Targeted police enforcement
  - Public infrastructure
  - Creative class amenities